VFC Enrollment Training Guide



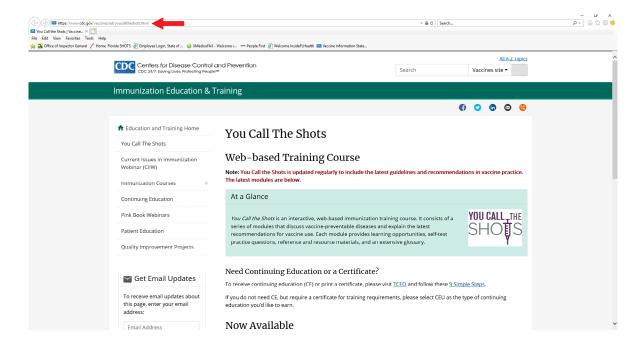
INTRODUCTION

The Immunization Section's VFC Annual Provider Staff Training will consist of two of the Centers for Disease Control and Prevention's (CDC) "You Call the Shots" interactive, Web-based training courses. In addition to the online courses, it is also a requirement that VFC providers have a Florida SHOTS account. The VFC enrollee, primary VFC coordinator, and back-up coordinator must each complete both trainings individually. Through Training and Continuing Education Online (TCEO), a course evaluation and posttest for each course will need to be completed prior to receiving a certificate.

NOTE: Listing additional names or a group on certificates will **not** be accepted.

STEP 1

Go to CDC's "You Call the Shots" Web page by by clicking on the link, or typing cdc.gov/vaccines/ed/youcalltheshots.html in the search engine of your desired Web browser (see image below).



VFC Enrollment Training JANUARY 10, 2023

STEP 2

Scroll down to the bottom of the Web page, under the "Now Available" section and click on the title of the course. Skim through the course information and click **Continue** to complete the interactive course.

NOTE: You will need to complete the following required courses (2) for VFC Annual Provider Staff Training (see image below).

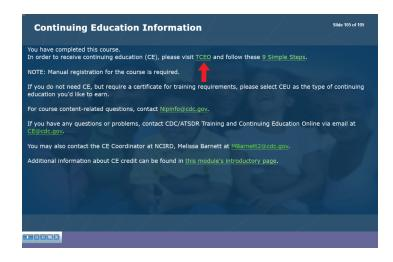
- 1. Vaccines for Children (VFC)
- 2. Vaccine Storage and Handling

Now Available

- Diphtheria, Tetanus, and Pertussis (DTaP) Mar 2022
- Haemophilus influenzae type b (Hib) Jul 2021
- Hepatitis A May 2021
- Hepatitis B Feb 2022
- Human Papillomavirus Jan 2022
- Influenza Sept 2022
- Meningococcal Jun 2022
- MMR Jan 2019
- Pneumococcal Jun 2022
- Polio Oct 2021
- Rotavirus Mar 2022
- Tetanus, Diphtheria, and Pertussis (Tdap) Mar 2022
- <u>Understanding the Basics: General Best Practice Guidelines on Immunization</u> Feb 2019
- Vaccine Administration Mar 2021
- Vaccines For Children (VFC) Jan 2023
- Vaccine Storage and Handling Jan 2023
 - Varicella Aug 2022
 - Zoster Temporarily unavailable while module is being updated.

STEP 3

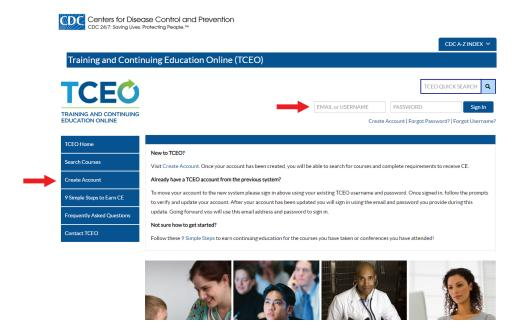
After you have completed the course, follow the **TCEO link** provided at the top of the last slide on your screen (see image below).



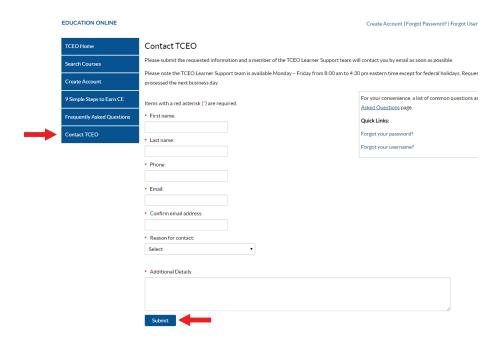
Once you have been redirected to the TCEO Web page, you will need to log in to begin each course evaluation and post-test. Each person will need to have their own TCEO account. You will only need to create an account once. See image below for reference.

If you already have a TCEO account, enter the email or username and password used to create your account, then click **Sign In**. You will need to answer two security questions and click **Next** every time you sign in.

If you **do not** have a TCEO account, click **Create Account** and fill out the required information. You will automatically receive an e-mail with a verification link. Click on the link to verify your account.



NOTE: If you have trouble logging in, click **Contact TCEO** on the left menu. Fill out the information and click **Submit** (see image below).



After logging in, click Search Courses on the menu found on the left side of your screen (see image below).

NOTE: As a reminder, two courses are required for VFC Annual Provider Staff Training. You will need to repeat the next few steps for each course.

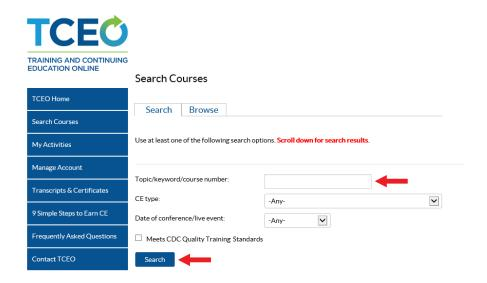


STEP 6

Searching for one course at a time, enter the appropriate course number of each course in the "Topic/keyword/course number" field. Leave the remaining fields "CE type" and "Date of conference/live event" set as -Any-, then click **Search**. See image below as reference.

Listed below are both of the required courses with their course numbers.

- 1. Vaccines for Children (VFC) course number: WB4627
- 2. Vaccine Storage and Handling course number: WB4626

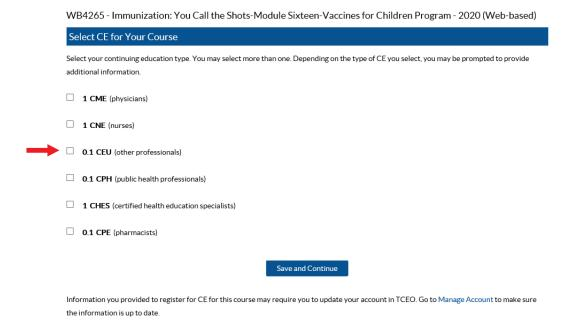


Scroll down to see the search results and click on the title of the course. This takes you to the "Course Summary" page. Review the information, then click **Continue**.

STEP 8

"Select the CE for Your Course": Choose the type of continuing education you'd like to earn. If you **do not** need continuing education, select **0.1 CEU (other professionals)**. See image below as reference.

NOTE: You can select more than one type of continuing education option.

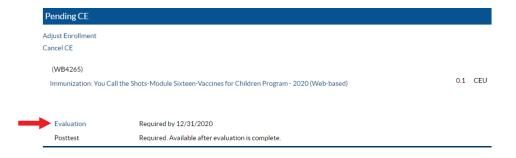


STEP 9

Click **Save and Continue**. This brings you to the "My Activities" Web page where evaluations and post-tests are located. You will need to complete a course evaluation and post-test for each course, in order to receive a certificate.

NOTE: You will need to complete the evaluation **before** the post-test becomes available.

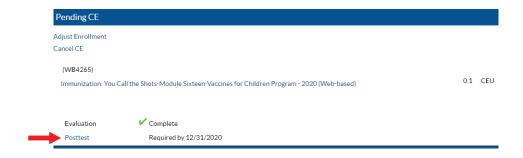
Scroll down to "Pending CE". Under the appropriate course title, click **Evaluation** to complete the assessment (see image below). Upon completion, click **Submit Evaluation**, at which time you will be returned to the "My Activities" Web page.



STEP 11

Scroll down to "Pending CE". Under the appropriate course title, click **Posttest** to complete the assessment (see image below). Upon completion, click **Submit Posttest** once complete.

NOTE: In order to pass the post-test, you must finish it in a single session and get at least an 80% score. If you **do not** past the post-test, you will have one opportunity to retake it.



Once you pass the post-test, a message will be displayed in blue to download your certificate.

Click on that message to download your certificate.

NOTE: You can download your certificate any time when logged in to TCEO. To get to the TCEO webpage, click on the link or type tceols.cdc.gov/. On the left menu, click the "My Activities" page. Scroll down to "Completed CE", find the course listed and click **Download Certificate** (see image below).

This page is where you can track your CE activities in progress, under Pending CE, and review those that are completed, under Completed CE.

To earn CE for courses: • Under Pending CE, click on the course Evaluation and complete it. • Click on the Posttest and complete it. If you don't pass the Posttest, you will have one opportunity to retake it. · Return to the Completed CE section of the My Activities page to download your certificate. To earn CE for conferences: $\bullet \quad \text{Complete the evaluation for each session you attended and the Entire Conference evaluation}.$ · Return to the Completed CE section of the My Activities page to download your certificate. If you completed all requirements to earn CE, you can select the course again to change your enrollment. Pending CE Search courses to sign up for CE. Completed CE Within the past: 1 Year (WB4265) 1/16/2020 0.1 CEU Immunization: You Call the Shots-Module Sixteen-Vaccines for Children Program - 2020 (Web-based) Download Certificate See Transcripts & Certificates for more information on your CE.

COMPLETION

E-mail **both** certificates to FloridaVFC@flhealth.gov. Include your VFC PIN number in the subject line of the e-mail.

For questions related to this training requirement, please call the VFC Help Desk at 1-877-888-7468, Option 1.

VFC Enrollment Training JANUARY 10, 2023

ADDITIONAL ASSISTANCE

For additional training resources covering VFC vaccine ordering, temperature monitoring, inventory management, and other VFC functions within Florida SHOTS, visit https://flshotsusers.com/training.

You can also call the Florida SHOTS Help Desk at 1-877-888-7468 with questions or requests including:

- Merging duplicate shot records
- Adding account administrators
- Unlocking Florida SHOTS accounts
- Questions about any Florida SHOTS features
- General immunization questions

Help Desk

Free Technical Support:

877-888-7468 (SHOT) MONDAY – FRIDAY, 8 A.M. TO 5 P.M. EASTERN

Including:

- Merging duplicate patient records
- Adding account administrators
- Unlocking Florida SHOTS accounts
- Questions about any Florida SHOTS features
- Requesting Florida SHOTS materials